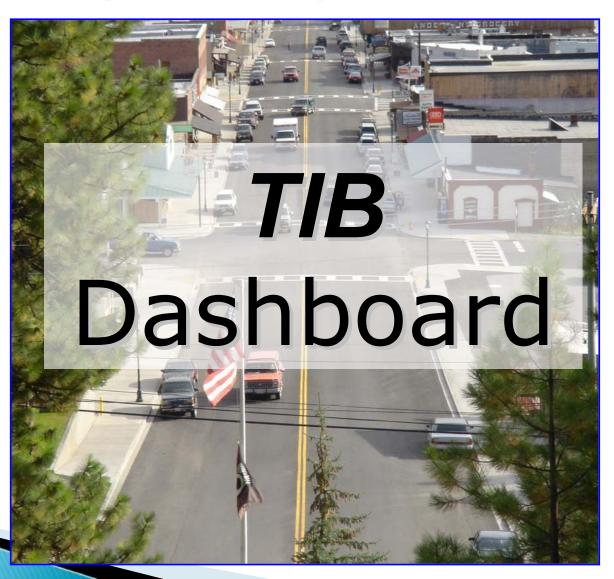


Washington State

Transportation Improvement Board



TIB is...

- State grants to cities and counties
- Six programs build and maintain local streets & sidewalks
- Revenue from 3 cents state gas tax
- Expenditures are 98.5% capital





- 5 months in arrears
- 400 excess projects
- 12 year old projects with little oversight
- 18 months from default


Old TIB financial reporting, what is the message?

Account	Expenditures	Appropriation	Appropriation Balance	Account Balance	Approved Funds Remaining
Arterial Improvement Program	66,031,581				64,522,887
City Hardship Assistance Program	732,428				144,342
Pedestrian Safety and Mobility Program	8,889,986				4,682,211
Small City Program	19,215,347				11,295,171
UATA TOTAL	94,869,341	105,622,000	10,752,659	10,938,880	80,644,611
Transportation Partnership Program	94,446,364				75,257,269
TIA TOTAL	94,446,364	130,456,000	36,009,636	9,887,967	75,257,269
UATA	1,370,769	1,561,354	190,585		
TIA	1,370,158	1,560,330	190,172		
ADMINISTRATION	2,740,928	3,121,684	380,756		
TOTAL	192,056,633	239,199,684	47,143,051	20,826,847	155,901,880

ADMINISTRATION TOTAL	2,740,928
J - Capital Outlays	0
G - Travel	107,915
E - Goods and Services	390,086
B - Employee Benefits	340,726
A- Salary and Wages	1,902,202

Dashboard Methods





- In-house programming and measures development
- Web interface coded in Macromedia ColdFusion
- Data manipulation using Business Objects Xcelsius

Getting Started

- Complete a data readiness assessment
- Correct data deficiencies
- Adjust business process
- Identify desired measures
- Design an easy to interpret display
- Reassess regularly for quality

Data Readiness Assessment

- Inventory existing data sources
- Determine data formats, locations, quality and completeness
- Identify necessary new data and improvements

Data to Dashboard

- User Interfaces
- Excel Spreadsheets
- Relational Databases

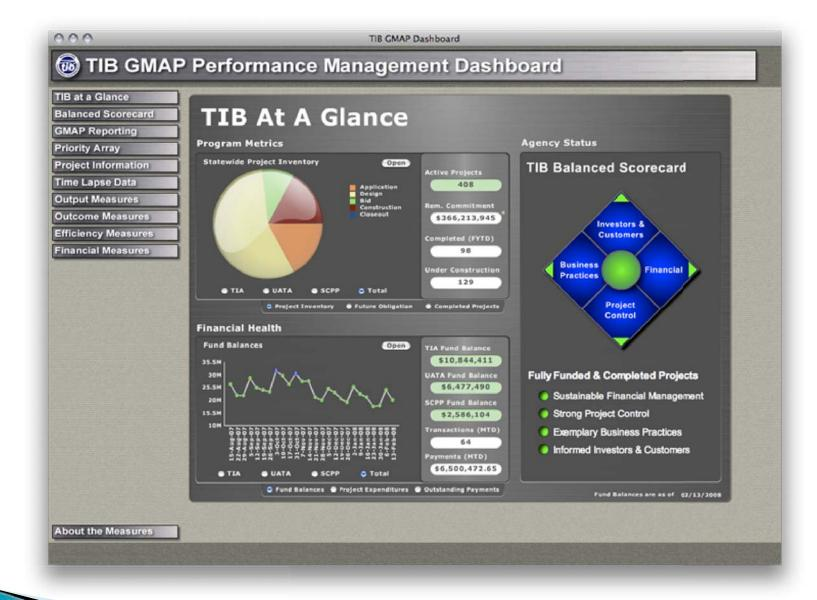


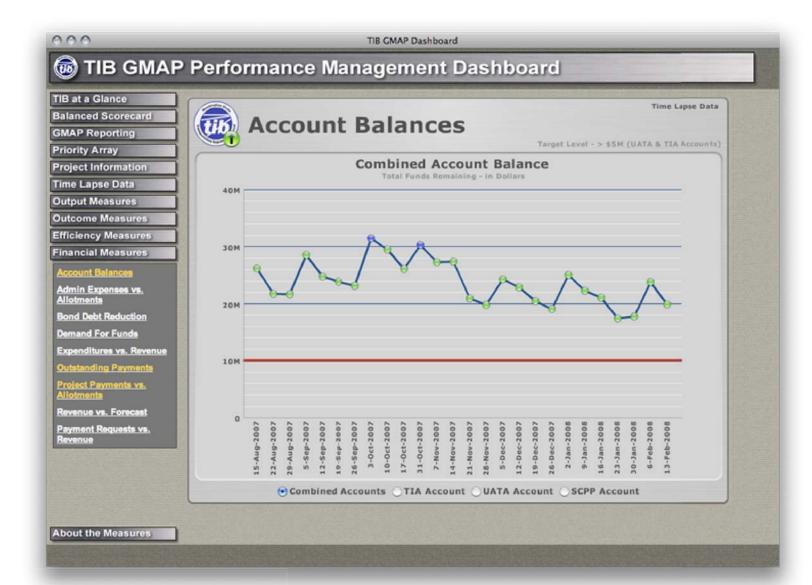
Dashboard Development

- Preceded by 2 years of strategic planning and measures work
- 4 months in initial development
- Start up cost about \$40,000
- Magnitude increases for large enterprises

Contact Information www.tib.wa.gov

Stevan Gorcester
Director
Washington State
Transportation Improvement Board
360-586-1139
steveg@tib.wa.gov









TIB GMAP Performance Management Dashboard

TIB at a Glance

Balanced Scorecard

GMAP Reporting

Priority Array

Project Information

Time Lapse Data
Output Measures

Outcome Measures

Efficiency Measures

Financial Measures

2004 to Present TIB Priority Array

FY 2004 to Present Funding Summary

		Projects Funded	Total Program Size	
	Urban Arterial Program (UAP)	102	\$181,926,241	
	Urban Corridor Program (UCP)	77	\$232,239,732	
	Urban Sidewalk Program (SP)	72	\$9,416,118	
	Small City Arterial Program (SCAP)	99	\$47,983,695	
Small City Sidewalk Program (SCSP)		85	\$9,111,808	
	Small City Preservation Program (SCPP)	86	\$5,039,992	
۰				м

Funding Program

Select FY

View Options

Regional Fund Distribution

Geographical Distribution

Selected Projects

FY 2004 to Present Geographic Distribution

Funding Program
All Programs +



About the Measures

