



Bridge Design Engr.

Bridge Projects Engr.

Architect/Specialist

DATE

REVISION

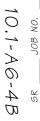
Prelim. Plan By

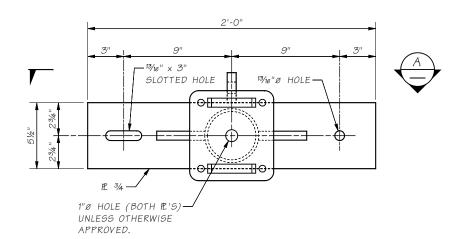
Supervisor

Designed By

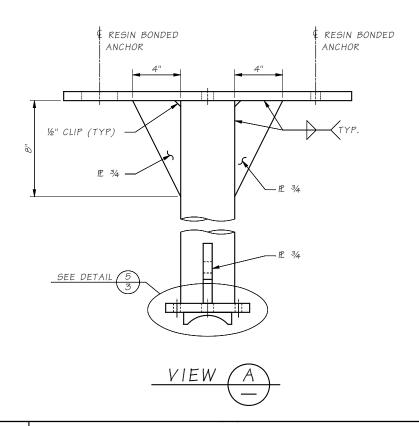
Checked By

Detailed By





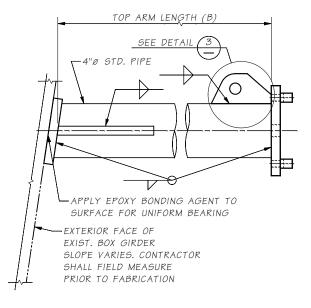




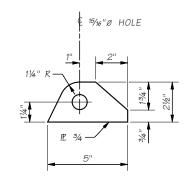
10

BY APP'D

JOB NUMBER







DETAIL

NOTES TO DESIGNER:

(1. REMOVE DETAIL 3 IF BRACING ROD IN NOT USED. ALSO REMOVE CALL OUTS AND LINEWORK FROM OTHER DETAILS.

(2. SHOW FORWARD OR BACK FACING SLOPE FOR BOTTOM BRACKET ARM.

INCLUDE GENERAL NOTE FOR NON-DESTRUCTIVE LOCATING OF REINFORCING AND PT DUCTS IF MOUNTING TO POST TENSIONED BOX GIRDER BRIDGE

STAT	Έ	FED. AID PROJ. NO.	SHEET NO.	TOTAL SHEETS
WAS	H.			
NUMBER	₹			

BRIDGE

AND

STRUCTURES

OFFICE



	SHEET NO:
	SHEET
BRIDGE MOUNTED SIGN BRACKET	OF
DETAILS 2 OF 3	SHEETS