

GREENHOUSE GAS REDUCTION STRATEGIES FOR SURFACE TRANSPORTATION

Cynthia J. Burbank National Planning and Environment Practice Leader Parsons Brinckerhoff

> 2009 WASHTO Meeting July 15, 2009 Seattle, WA





The Challenge

Climate scientists recommend 60-80% GHG reductions worldwide by 2050

Light duty vehicles (LDVs) represent 60% of transportation GHG and 18% of all U.S. GHG

Climate Change: Transportation's Role in Reducing Greenhouse Gas Emissions

Global



How can the U.S. achieve LDV GHG reductions of 60-80% by 2050?



The Answer Depends on your Perspective....







Or the Answer Depends on...

Your profession:

"If the only tool you have is a hammer, every problem looks like a nail."

Global Climate Change: Transportation's Role in Reducing Greenhouse Gas Emissions



And how you use data:

"If you torture data long enough, they will admit to anything."



Policy-Tinged Responses

 Climate skeptics: Climate change isn't happening, or isn't human-induced
 Environmental view: Transform land use, increase transit, and reduce VMT

Techno-optimist view: Transform vehicle/fuel technology and improve highway/driver operations

Global Climate Change: Transportation's Role in Reducing Greenhouse Gas Emissions



Pragmatic view: Combination -- mostly vehicles/fuels, some operational efficiency, plus modest role for land use, transit, and VMT moderation



State Climate Action Plans

Highly "aspirational"

Managed by state environmental agencies

Global Climate Change: Transportation's Role in Reducing Greenhouse Gas Emissions



Steering Committees included multiple environmental advocates and rarely had transportation agency reps

State DOT involvement was at a technical advisory level, whose input was often rebuffed



State Climate Action Plans

 Many used cookbook analysis; many emphasized land use and VMT reduction
 Example: VT strategies would reduce 2030 VMT from 10.5 billion (base case) to 3.9 billion VMT

Global Climate Change: Transportation's Role in Reducing Greenhouse Gas Emissions



Little consideration of cost or feasibility of strategies

Some have been adopted by Governors; others (e.g. VT and MT) have merely been "accepted" but not adopted



Global

Climate

Change: Transportation's Role in Reducing Greenhouse Gas Emissions

State Climate Plans – Transportation Elements

State	Year	Vehicle	Low Carbon Fuels	Smart Growth and Transit	Other
MN	2025	15%	35%	25%	25%
NC	2020	35%	12%	38%	15%
SC	2020	14%	55%	29%	1%
СТ	2020	51%	38%	8%	2%
ME	2020	53%	25%	21%	1%
MD	2025	24%	12%	45%	20%
NY	2020	59%	11%	27%	4%
PA	2025	45%	36%	18%	0%
RI	2020	46%	10%	31%	14%
VT	2028	21%	14%	49%	17%



5 Ways to Reduce LDV GHG

LDV GHG is a function of:

- 1. Vehicle efficiency
- 2. Fuels
- 3. VMT
- 4. Operational efficiency of drivers and highway systems
- 5. GHG associated with construction and maintenance

Global Climate Change: Transportation's Role in Reducing Greenhouse Gas Emissions



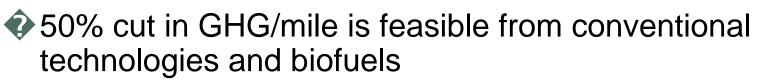
Achieving 80% reductions in LDV GHG will require change in all five areas

But how much emphasis should we place on each?



Vehicle/Fuel Improvements Will be the <u>Dominant</u> Source of GHG Reductions for LDVs

By 2020-2030:



Compare these GHG rates in U.S. and Europe:

Global Climate Change: Transportation's Role in Reducing Greenhouse Gas Emissions



380 grams/mile
250 grams/mile
256 grams/mile
2009 in the U.S.
2016 under new Obama standard
2056 grams/mile
2007 actual in the E.U.
209 grams/mile
2012 under E.U. regulation
2020 under E.U. regulation

LDV purchase cost will rise, but fuel savings will be greater than vehicle cost increase

Win-win-win: reduces energy use, reduces GHG, saves money



Even Greater Vehicle "Decarbonization" is Necessary

"In the long term, carbon free road transport fuel is the only way to achieve an 80-90% reduction in emissions, essentially "decarbonization."

--The King Review for the U.K. Government, by Professor Julia King, Vice-Chancellor of Aston University and former Director of Advanced Engineering at Rolls-Royce plc, March 2008

Global Climate Change: Transportation's Role in Reducing Greenhouse Gas Emissions

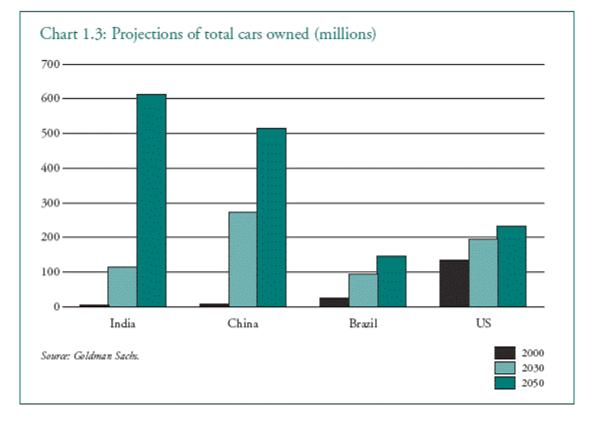


"[I]n the period beyond 2100, total GHG emissions will have to be just 20% of current levels. It is impossible to imagine this without decarbonization of the transport sector."

-- Sir Nicholas Stern, Stern Review to the U.K. Government, 2007



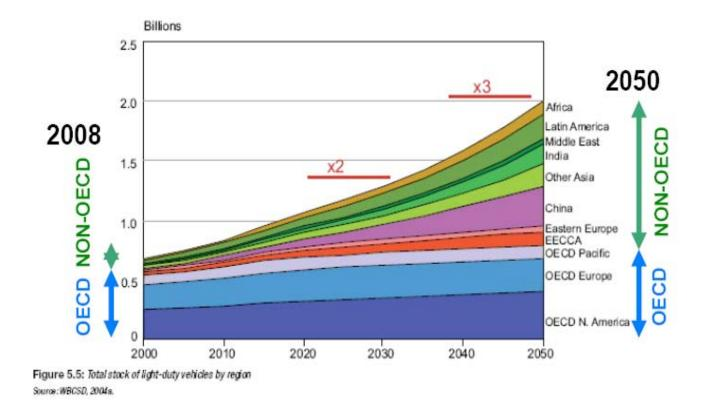
Global Trends Underscore Need for Decarbonizing LDVs







Global Trends Underscore Need for Decarbonizing LDVs



Source: WBCSD, 2004a: Mobility 2030: Meeting the Challenges to Sustainability





But more is needed

Vehicle/fuel improvements can meet most GHG reductions, but may not suffice

We also need near-term strategies

Global Climate Change: Transportation's Role in Reducing Greenhouse Gas Emissions

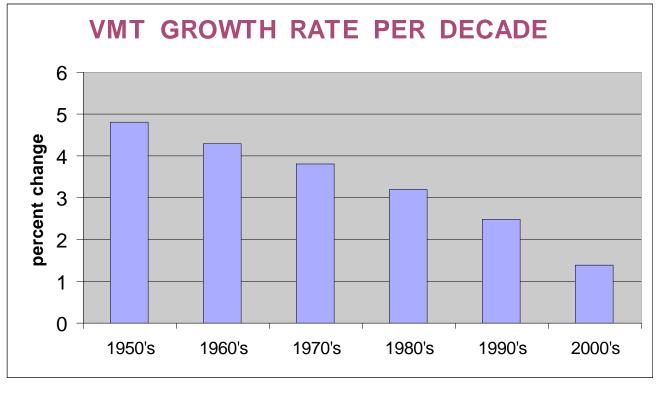


Lowering VMT growth and improving operating efficiency of vehicles and highways are also needed



VMT Growth Trends

- ♦ VMT growth has been steadily declining since the 1950s
- VMT growth slowed to about 1.5% in early 2000s
- **WIT** growth was actually negative in 2008
- VMT is affected by population, economy, transportation prices, demographics, land use



Source: Alan Pisarski and Cambridge Systematics





Many Strategies to Reduce LDV VMT*

- Economy-wide carbon cap and trade (raises fuel prices)
- Transportation pricing (PAYD insurance, parking pricing, tolls, higher user fees, cordon pricing, congestion pricing, etc.)
- Carpooling and vanpooling (currently carry 7 times as much work trip PMT as transit)
- Bike/ped and transit (but some transit is higher GHG than LDV)
- Trip chaining
- Tele-working, tele-shopping, tele-education, tele-medicine
- Compact land use

Climate Change: Transportation's Role in Reducing Greenhouse Gas

Global

Emissions



When VMT dropped in 2008, where did it go? We know <2% of the lost VMT went to transit, but don't know where the rest of the drop went.

^{*} Lower birth rate, lower immigration, and economic recession also reduce VMT but aren't considered desirable public policies



Strategies: Pricing

- Without price signals, trying to reduce VMT is swimming upstream
- Multiple pricing tools available: carbon/fuel prices, PAYD insurance, mileage fees, parking pricing, congestion pricing, etc.
- Pricing rewards prudent VMT choices, is cost effective, and produces revenue to invest in alternatives
- Key pricing opportunity: Federal or regional carbon prices or cap-and-trade programs

Climate Change: Transportation's Role in Reducing Greenhouse Gas Emissions





CO₂e Emissions Per Passenger Mile for Various Modes

NATIONAL AVERAGE	Energy Intensities		Load Factor	CO ₂ e
	(Btu or kWhr per vehicle mile)	(Btu or kWhr per passenger mile)	Persons Per Vehicle	(Estimated Pounds CO ₂ e Per Passenger Mile)
Single Occupancy Vehicle (S OV) LDVs	5,987	5,987	1.00	0.99
Personal Trucks at Average Occu pancy	6,785	4,329	1.72	0.71
Transit Bus	37,310	4,318	8.80	0.71
Cars at A verage Occupancy	5,514	3,496	1.57	0.58
Electric Trolley Bus	5.2	0.39	13.36	0.52
High Occupancy Vehicle (HOV) LDVs at 2+ Occupancy	5,987	2,851	2.10	0.47
Intercity Rail (Amtrak)	54,167	2,760	20.50	0.39
Light and Heavy Rail Transit	62,797	2,750	22.50	0.39
Motorcycles	2,226	2,272	1.20	0.37
Commuter Rail	92,739	2,569	31.30	0.36
Vanpool	8,048	1,294	6.10	0.21
Walking or Biking	-	-	1.00	0.00
REGIONAL EXAMPLE (SEATTLE/PUG ET SOUND REGION)	Energy Intensities		Load Factor	CO ₂ e
	(Btu or kWhr per vehicle mile)	(Btu or kWhr per passenger mile)	Persons Per Vehicle	(Estimated Pounds CO ₂ e Per Passenger Mile)
Cars (64%) and Personal Trucks (36%) at Average				
Occupancy	5,987	4,468	1.34	0.74
King County Metro Diesel and Hybrid Buses	33,024	2,854	11.57	0.47
Sound Transit Buses	33,024	2,517	13.12	0.42
King County Electrically -Powered Trolley Buses	5.33	0.44	12.12	0.11





Strategies: Transit

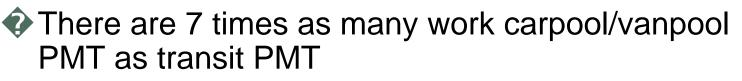
- Transit serves many different goals and there is broad support for increasing transit.
- But transit's potential GHG reduction is small
 - Transit serves 1% of PMT and 0% freight in the U.S.
 - DOE: Bus transit has higher GHG/passenger mile traveled than average auto use in the U.S. (Increasing bus service will worsen GHG.)
 - APTA studies: (a) Transit reduced GHG by 6.9 MMT in 2005; or (b) by 35 MMT in 2005. <u>This is 0.3% to 1.7% of U.S.</u> <u>transportation GHG</u>
- European Ministers of Transport caution: "Modal shift policies are usually weak in terms of CO2 abated. <u>They can not ... form the cornerstone of effective CO2 abatement policy....</u>"

Climate Change: Transportation's Role in Reducing Greenhouse Gas Emissions





Strategies: Carpooling and Vanpooling



- Carpooling/vanpooling costs government little; saves transport costs for users
- Effective in all kinds of areas rural, small urban areas, suburban, urban

- High potential to reduce GHG
- Nearer-term payoff than most transport strategies





Strategies: Land Use

"Growing Cooler" finds compact mixed-use development can achieve 3.5-5% reduction in transportation GHG, 2007-2050

GC's assumptions of land use change may be considered aggressive:

- 67% of all development in place in 2050 will be constructed or rehabbed after 2005
- 60-90% of that development is compact (comparable to 13.3 housing-units per acre)
- Compact development has 30% less VMT than very sprawling development

Climate Change: Transportation's Role in Reducing Greenhouse Gas Emissions





Strategies: Vehicle/ System Operations

10-20% Light Duty Vehicle GHG reduction potential by:

- Managing speed (35-55 MPH is optimal; speed limits/enforcement could reduce fuel use 2-4%)
- Eliminating bottlenecks
- Improving signal timing (could reduce 1.315 MMT CO₂/yr)
- Roundabouts (multiple benefits)
- Reducing car and truck idling
- "Eco driving" (priority in Europe)

Climate Change: Transportation's Role in Reducing Greenhouse Gas Emissions





Strategies: Construction, Maintenance, & Agency Operations

Significant sources of GHG and energy use

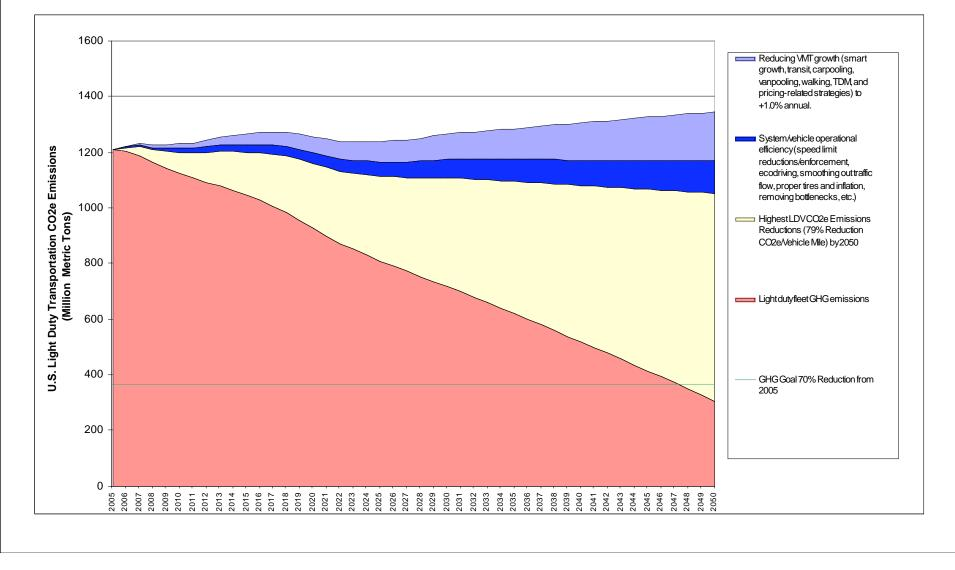
Many opportunities to reduce GHG and energy cost from current system:

- LED traffic lights
- Low carbon pavement
- Energy-efficient buildings
- Reduced roadside mowing
- Solar panels on ROW
- Alt fuels and hybrid vehicles in DOT fleets
- Alt fuel buses

Climate Change: Transportation's Role in Reducing Greenhouse Gas Emissions



Strategy Combination: 1% Annual VMT Growth + 100 mpgge LDV Fleet + 10% Operational Efficiency (reduces LDV GHG 74%)





European View (ECMT, 2006)

- * "The most effective measures available include <u>fuel taxes, vehicle and</u> <u>component standards, differentiated vehicle taxation, support for eco-</u> <u>driving and incentives for more efficient logistic organization, including</u> <u>point of use pricing for roads</u>. "
- * "More integrated transport and spatial planning policies might contain demand for motorized transport."

Global Climate Change: Transportation's Role in Reducing Greenhouse Gas Emissions Mode shifts ... cannot ... form the corner-stone of effective CO2 abatement policy and the prominence given to modal shift policies is at odds with indications that most modal shift policies achieve much lower abatement levels than measures focusing on fuel efficiency."

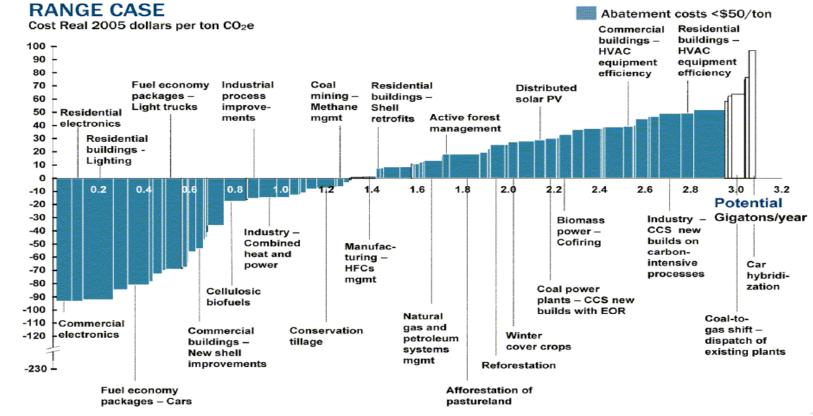


"Ultimately higher cost energy sources … will be required if there are to be further cuts in transport sector CO2 emissions."



How Much Will it Cost to Reduce GHG?

GHG REDUCTION OPPORTUNITIES WIDELY DISTRIBUTED - 2030 MID-



The analysis found that abatement options are highly fragmented and widely spread across the economy. Almost 40 percent of abatement could be achieved at "negative" marginal costs, i.e., the savings over the lifecycle of these options would more than pay for the incremental investment, operating, and maintenance costs. Realizing the potential of many

negative-cost options would require overcoming persistent barriers to market efficiency.

Climate Change: Transportation's Role in Reducing Greenhouse Gas Emissions

Global

-- McKinsey & Company



CONCLUSION: Many Strategies Needed to Reduce Transport GHG

- 1. Maximize energy efficiency of current vehicles
- 2. Transform/decarbonize vehicles and fuels world-wide
- 3. Adopt pricing measures to reward conservation and tech innovation
- 4. Push "eco driving" and system/speed management
- 5. Adopt more efficient land use
- 6. Support carpools & vanpools, biking, walking, transit use, trip chaining, telecommuting
- 7. Adopt low carbon, energy-conserving strategies in construction, maintenance, and agency operations





Thank you!

Cindy Burbank National Planning & Environment Practice Leader Parsons Brinckerhoff Burbank@pbworld.com