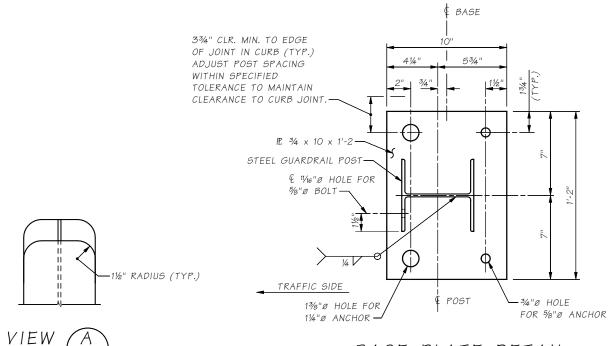


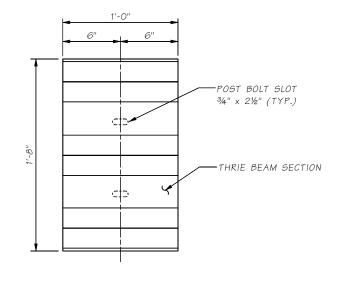
TYPICAL STEEL POST ANCHORAGE ?? POSTS REQUIRED

NOTES:

- * SEE GENERAL NOTE NO. 5 ON BRIDGE SHEET NO. 1.
- ** POST HEIGHT MAY VARY DEPENDING ON CURB HEIGHT. CONTRACTOR TO VERIFY BEFORE FABRICATION OF ASSEMBLIES.

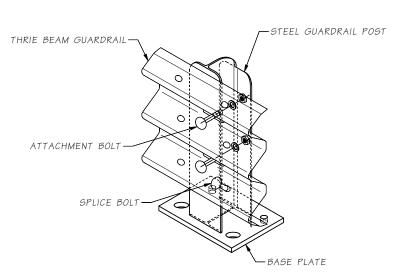


BASE PLATE DETAIL



BACKUP PLATE

BACKUP PLATE REQUIRED AT POST WHERE NO THRIE BEAM GUARDRAIL SPLICE OCCURS.



ISOMETRIC VIEW

~	Bridge Design Engr.	M:\STA	M:\STANDARDS\Traffic Barriers\Rail Retrofit\STEEL POST STANDARD.MAN									
	Supervisor					REGION NO.	STATE	FED. AID PROJ. NO.	SHEET NO.	TOTAL SHEETS		
ſ.	Designed By											
SR	Checked By					10	WASH.					
	Detailed By					TOP I	NUMBER					
	Bridge Projects Engr.					JOBI	NOMBER					
	Prelim. Plan By											
	Architect/Specialist	DATE	REVISION	BY	APP'D							

BRIDGE AND STRUCTURES OFFICE



	NO.
STANDARD RAII RETROFITS	0
TOTILITIES	SHEET
BEAM RETROFIT CONCRETE CURB	OF

Mon Jun 29 09:46:31 2015